

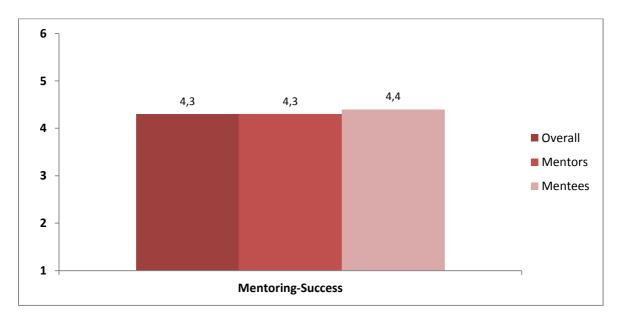
## Final Evaluation imos 2012-13

**Figure 1.** Participants' Satisfaction with the "imos" Project. Mean Value of the overall Participants, Mentors and Mentee (Answer options: 1 [strongly disagree], 2 [disagree], 3 [somewhat disagree], 4 [somewhat agree], 5 [agree], 6 [strongly agree]).

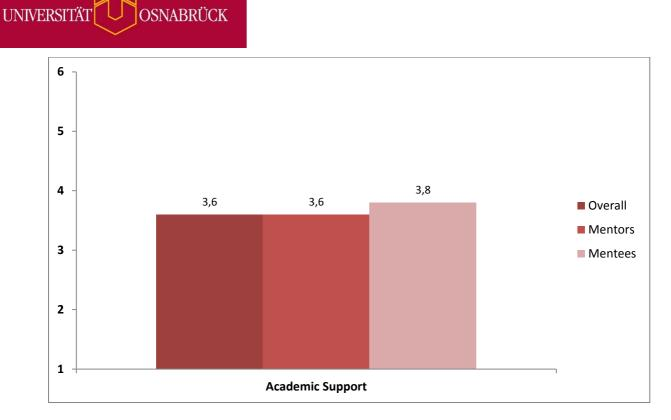


## UNIVERSITÄT **OSNABRÜCK** 6 5,1 5,1 5,1 5 4,9 5 4,6 I am satisfied with the handling 4 of problems by the project management. I am satisfied with the general 3 approach of the project management. 2 1 Overall Mentors Mentees

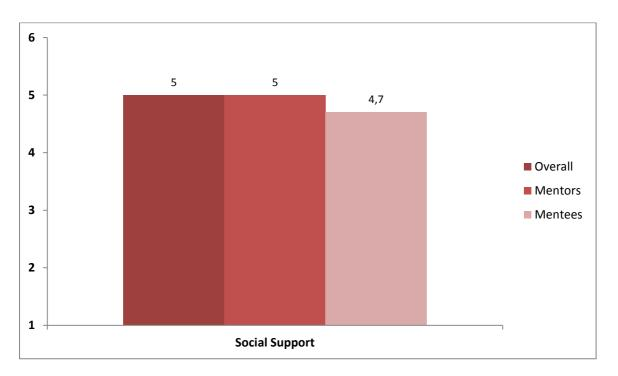
**Figure 2.** Participants' Satisfaction with the "imos" Project Management. Mean Value of the overall Participants, Mentors and Mentee (Answer options: 1 [strongly disagree], 2 [disagree], 3 [somewhat disagree], 4 [somewhat agree], 5 [agree], 6 [strongly agree]).



**Figure 2.** Mentoring-Success measured by the questionnaire for the assessment of university mentoring success. Mean Value of the overall Participants, Mentors and Mentee (Answer options: 1 [strongly disagree], 2 [disagree], 3 [somewhat disagree], 4 [somewhat agree], 5 [agree], 6 [strongly agree]).



**Figure 3.** Extent of the Mentee's Academic-Support by his / her mentor measured by the questionnaire for the assessment of university mentoring success. Mean Value of the overall Participants, Mentors and Mentee (Answer options: 1 [strongly disagree], 2 [disagree], 3 [somewhat disagree], 4 [somewhat agree], 5 [agree], 6 [strongly agree]).



**Figure 5.** Extent of the Mentee's Social-Support by his / her mentor measured by the questionnaire for the assessment of university mentoring success. Mean Value of the overall Participants, Mentors and Mentee (Answer options: 1 [strongly disagree], 2 [disagree], 3 [somewhat disagree], 4 [somewhat agree], 5 [agree], 6 [strongly agree]).

