

Evaluation of the Mentors' Training 2019¹

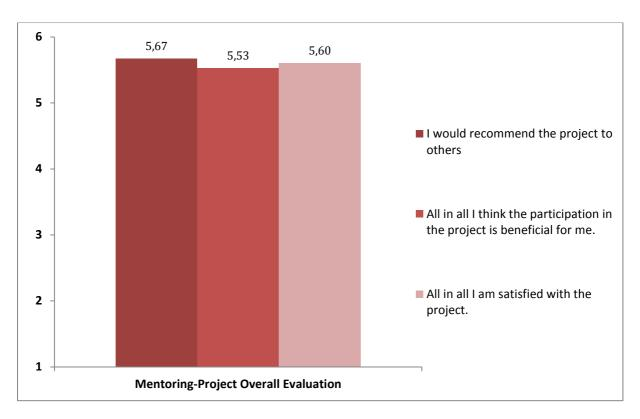


Figure 1. Mentoring-Project Overall Evaluation. Mean Values are displayed (Answer options: 1 [strongly disagree], 2 [disagree], 3 [somewhat disagree], 4 [somewhat agree], 5 [agree], 6 [strongly agree]).



 $^{^{1}}$ N =15 students mentors participated in the survey.



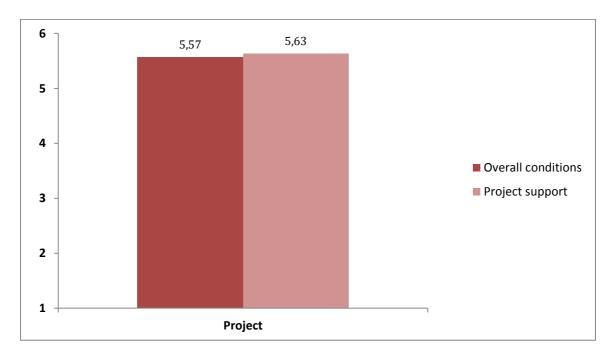


Figure 2. The participants' satisfaction with the project "imos". Mean Values are displayed (Answer options: 1 [strongly disagree], 2 [disagree], 3 [somewhat disagree], 4 [somewhat agree], 5 [agree], 6 [strongly agree]).

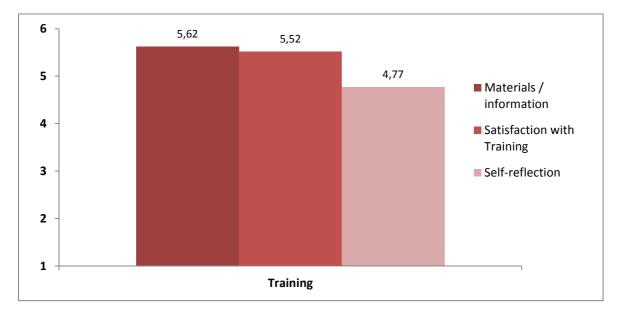


Figure 3. Satisfaction with the Mentors' Training. Mean Values are displayed (Answer options: 1 [strongly disagree], 2 [disagree], 3 [somewhat disagree], 4 [somewhat agree], 5 [agree], 6 [strongly agree]).



² For more detailed information concerning the items, please email imos@uos.de.



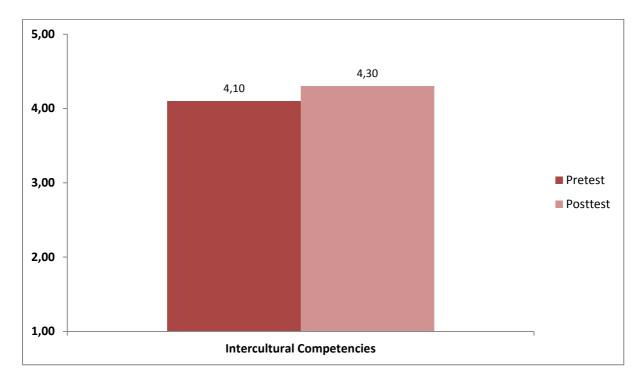


Figure 4. Self-Evaluation of the Intercultural Competencies, assessed at the beginning and end of the training. Mean Values are displayed (Answer options: 1 [strongly disagree], 2 [disagree], 3 [somewhat dis-/agree], 4 [agree], 5 [strongly agree]).



³For more detailed information concerning the items, please email imos@uos.de.