

Evaluation of the Mentors' Tuition 2010

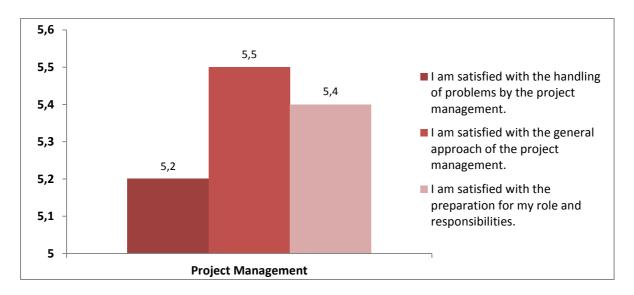


Figure 1. Participants' Satisfaction with the Project Management. Mean Value (Answer options: 1 [strongly disagree], 2 [disagree], 3 [somewhat disagree], 4 [somewhat agree], 5 [agree], 6 [strongly agree]).

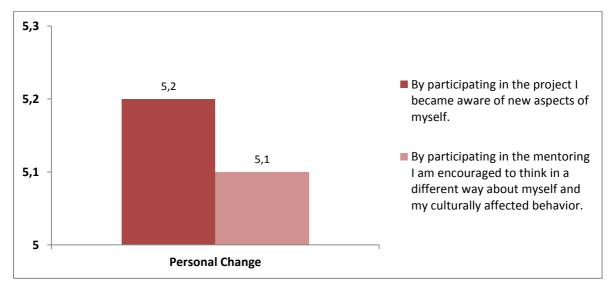


Figure 2. Participants' Assessment of Personal Change. Mean Value (Answer options: 1 [strongly disagree], 2 [disagree], 3 [somewhat disagree], 4 [somewhat agree], 5 [agree], 6 [strongly agree]).





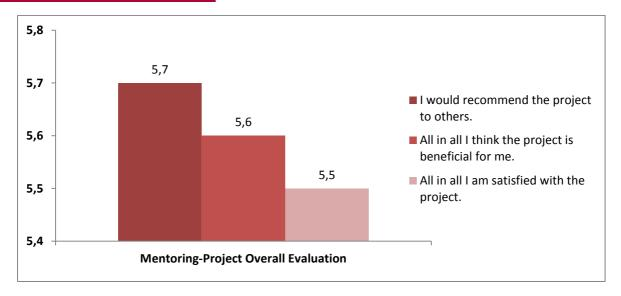


Figure 3. Mentoring-Project Overall Evaluation. Mean Value (Answer options: 1 [strongly disagree], 2 [disagree], 3 [somewhat disagree], 4 [somewhat agree], 5 [agree], 6 [strongly agree]).

